## AGING IN PLACE

National Institutes of Health September 10, 2014

Marie A. Bernard, M.D.

Deputy Director

National Institute on Aging



### **OBJECTIVES**

- Outline demographics of aging and functional problems/disabilities
- Offer areas for potential technology application
- Primary data source -

65+ in the United States: 2010

Special Studies

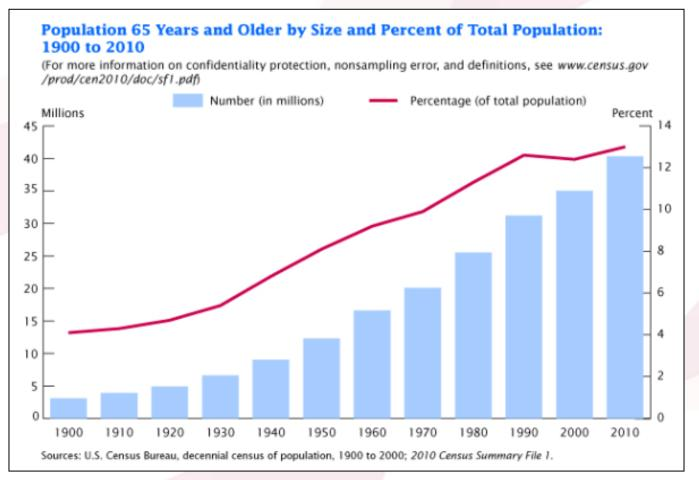
**Current Population Reports** 







### **GROWTH IN THE AGING POPULATION**



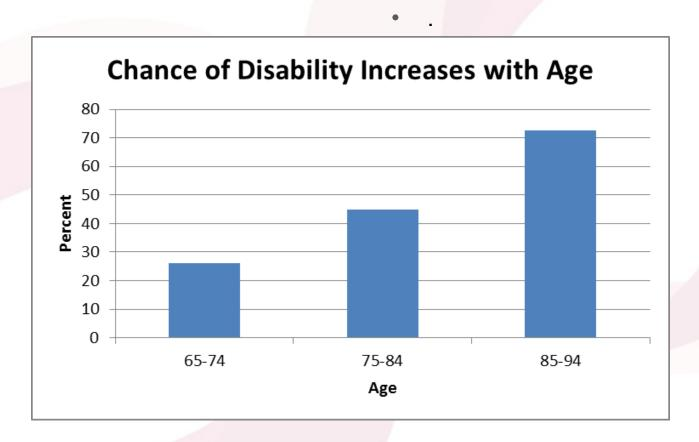






Computing Community Consortium

# FUNCTIONAL LIMITATIONS ARE PREVALENT AND CAN IMPACT AGING IN PLACE

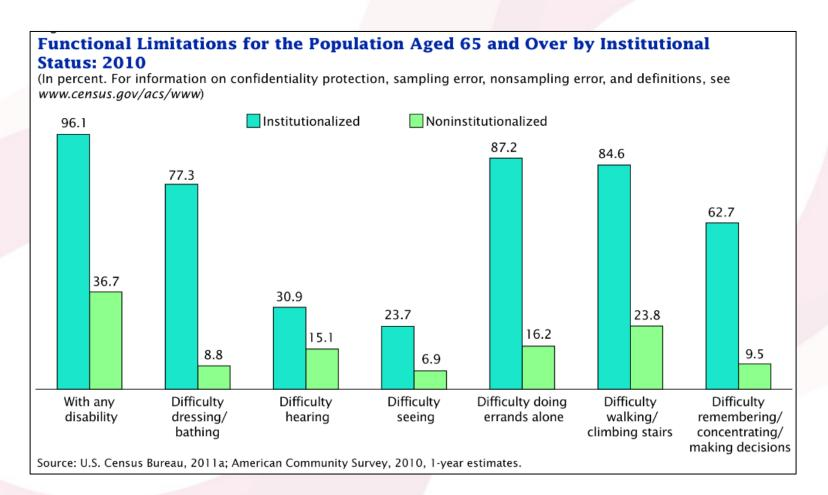








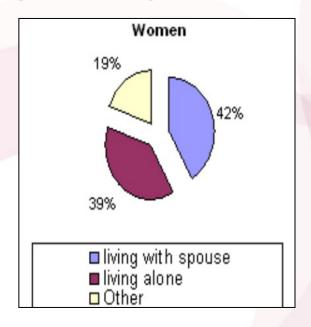
# FUNCTIONAL LIMITATIONS IN THE AGING POPULATION

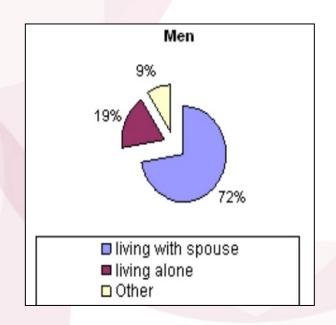




### LIVING ARRANGEMENTS IN THE AGING POPULATION

### Living Arrangements in the 65+ Population, 2010





Assisted living/nursing home average costs:

Private room in nursing home - \$229/day, \$83,585 /yr Assisted living - \$108/day, \$39,516/yr



### **CHALLENGES TO AGING IN PLACE**

- Multiple chronic conditions
- Physical frailty
- Cognitive impairment and dementia
- Shortage of trained professionals







# OPPORTUNITIES FOR ENHANCING THE POSSIBILITIES OF AGING IN PLACE

- Food Assistance
- Transportation
- Urban designs
- Mobile Care Clinics
- Social Networks
- Family Monitoring





